
## YAA PICTURE SUDOKU!





- 1. Cut along the broken lines below to make the playing pieces
- 2. Use these on your YAA Picture Sudoku boards to help you complete the puzzles
- 3. Each row across and each column down, on each board, needs one of each image
- 4. There can't be more than one of any image in any row across or column down



## YAA PICTURE SUDOKU!









## YAA PICTURE SUDOKU!








## YAA PICTURE SUDOKU! ANSWERS

SE

-

22





1.

